

## LOW-JITTER SAW OSCILLATOR (SPSO)

**OUTPUT: LV-PECL, LVDS, HCSL** 

## EG - 2121 / 2102CA

•Frequency range •Supply voltage 53.125 MHz to 700 MHz 2.5 V ··· EG-2121CA 3.3 V ··· EG-2102CA LV-PECL or LVDS or HCSL Function Output enable (OE) •External dimensions :  $7.0 \times 5.0 \times 1.2 \text{ mm}$ 

•Very low jitter and low phase noise by SAW unit.



#### Specifications (characteristics)

▶ Differential LV-PECL Output

Item	Symbol	EG-2121CA	EG-2102CA	Condition	o / Pomorko
item	Symbol	LV-PECL		Conditions / Remarks	
Output frequency range	fo	53.125 MHz to 500 MHz 100 MHz to 700 MHz		Please contact us about available frequencies.	
Supply voltage	Vcc	2.5 V ±0.125 V	3.3 V ±0.3 V		
Storage temperature	T_stg	-40 °C to +100 °C		Storage as single product.	
Operating temperature	T_use	P:0 °C to +70 °C ,R:-5 °C to +85 °C ,S:-20 °C to +70 °C			
Frequency tolerance	f_tol	G: $\pm 50 \times 10^{-6}$	H: ±100 × 10 <sup>-6</sup>		
Current consumption	Icc	80 mA Max.	100 mA Max.	OE=Vcc, L_ECL=50 Ω	
Disable current	I_dis	20 mA Max.	32 mA Max	OE=GND	
Symmetry	SYM	P:40 % to 60 % (fo > 350 MHz) P:45 % to 55 %	P:45 % to 55 %	at outputs crossing point	
		(fo ≤ 350 MHz) D:48 % to 52 % (fo ≤ 175 MHz)	D:48 % to 52 % (fo ≤ 350 MHz)		
Output voltage	Vон	1.55 V Typ. 2.35 V Typ. Vcc-1.025 V to Vcc-0.88 V			
	VoL	0.8 V Typ.	1.6 V Typ. o Vcc-1.62 V	DC characteristics	
Output load condition (ECL)	L ECL	50 Ω		Terminated to Vcc -2.0 V	
nput voltage	VIH VIL	70 % Vcc Min. 30 % Vcc Max.		OE terminal	
Rise time / Fall time	tr / tf	400 ps Max.		Between 20% and 80% of (	(Voh-Vol)
Start-up time	t_str	10 ms Max.		Time at minimum supply vo	oltage to be 0 s
Phase Jitter	tpJ	0.8 ps Max. 0.5 ps Max.		fo < 100 MHz 100 MHz ≤ fo < 200 MHz	Offset frequency: 12 kHz t -20 MHz
		0.3 ps Max.		200 MHz ≤ fo	
Frequency aging	f_aging	$\pm$ 10 × 10 <sup>-6</sup> / year Max.		+25 °C, First year, Vcc=2.5	V,3.3 V

NIVES Output

lt	O. mala al	EG-2121CA	EG-2102CA	O diki	- / Damania
Item	Symbol	LVDS		Conditions / Remarks	
Output frequency range	fo	53.125 MHz to 700 MHz		Please contact us about available frequencies.	
Supply voltage	Vcc	2.5 V ±0.125 V 3.3 V ±0.3 V		•	
Storage temperature	T_stg	-40 °C to +100 °C		Storage as single product.	
Operating temperature	T_use	P:0 °C to +70 °C ,R:-5 °C to	°C to +70 °C +85 °C ,S:-20 °C to		
Frequency tolerance	f_tol	G: $\pm 50 \times 10^{-6}$	,H: ±100 × 10 <sup>-6</sup>		
Current consumption	Icc	30 mA Max	45 mA Max.	OE=Vcc, L_LVDS= 100 Ω	
Disable current	I_dis	20 mA Max	30 mA Max.	OE=GND	
Symmetry	SYM	L:40 % to 60 % (fo > 350 MHz) L:45 % to 55 % (fo ≤ 350 MHz) V:48 % to 52 % (fo ≤ 175 MHz)	L:40 % to 60 % (fo > 350 MHz) L:45 % to 55 % (fo ≤ 350 MHz) V:48 % to 52 % (fo ≤ 175 MHz)	at outputs crossing point	
	Vod	350 mV Typ. 247 mV to 454 mV		Vod1, Vod2	
Output voltage	dVod	50 mV Max.		dVod =   Vod1-Vod2	DC characteristics
Output voltage	Vos	1.25 V Typ. 1.125 V to 1.375 V		Vos1, Vos2	
	dVos	150 mV Max.		dVos =   Vos1-Vos2	
Output load condition (LVDS)	L_LVDS	100 Ω		Connected between OUT to	o <del>OUT</del>
Input voltage	VIH VIL	70 % Vcc Min. 30 % Vcc Max.		OE terminal	
Rise time / Fall time	tr / tf	400 ps Max.		Between 20 % and 80 %c Peak voltage	of Differential Output Peak to
Start-up time	t_str	10 ms Max.		Time at minimum supply vo	oltage to be 0 s
Phase Jitter	tpJ	0.8 ps Max.		fo < 100 MHz	Offset frequency: 12 kHz to 20 MHz
		0.5 ps Max.		$100~MHz \leq f_0 < 200~MHz$	
		0.3 ps Max.		200 MHz ≤ fo	
Frequency aging	f_aging	$\pm$ 10 $\times$ 10 <sup>-6</sup> / year Max.		+25 °C, First year, Vcc=2.5	V,3.3 V



#### HCSL Output

	Completed	EG-2121CA	EG-2102CA	0 4:4:	/ D
Item	Symbol	HCSL		Conditions / Remarks	
Output frequency range	fo	100 MHz to 350 MHz		Please contact us about available frequencies.	
Supply voltage	Vcc	2.5 V ±0.125 V 3.3 V ±0.3 V			
Storage temperature	T_stg	-40 °C to	+125 °C	Storage as single product.	
Operating temperature	T_use	P:0 °C to +70 °C ,R:-5 °C to	+85 °C ,S:-20 °C to +70 °C		
Frequency tolerance	f_tol	G: $\pm 50 \times 10^{-6}$	H: ±100 × 10 <sup>-6</sup>		
Current consumption	Icc			OE=Vcc,L_HCSL=50 Ω	
Disable current	I_dis	20 mA Max.	35 mA Max	OE=GND	
Symmetry	SYM	45 % to 55 %		at outputs crossing point	
Output Voltage	Voн	0.75 V Typ.		DC characteristics	
Output voltage	Vol	-0.3 V Typ.			
Output load condition (HCSL)	L_HCSL	50 Ω		Terminated to GND	
Input voltage	Vih	70 % Vcc Min.		OE terminal	
	VIL	30 % Vcc Max.			
Rise time / Fall time	tr / tf	500 ps Max.		Between 0.175 V and 0.525	V of output
Start-up time	t_str	10 ms Max.		Time at minimum supply vo	Itage to be 0 s
Phase Jitter		0.8 ps Max.		fo < 100 MHz	Offset frequency: 12 kHz to
	tpJ	0.5 ps Max.		00 MHz ≤ f <sub>0</sub> < 200 MHz 20 MHz	
		0.3 ps Max.		200 MHz ≤ f <sub>0</sub>	ZU IVII IZ
Frequency aging *2	f_aging	± 10 × 10 <sup>-6</sup> / year Max.		+25 °C, First year, Vcc=2.5	V,3.3 V

Product Name (Standard form) EG-2121 CA 250.000000MHz P G P A

1 2 3

4567

①Model ②Package type ③Frequency

\*1 This includes initial frequency tolerance, temperature variation, supply voltage variation, reflow drift, and aging(+25 °C,10 years).
 \*2 This includes initial frequency tolerance, temperature variation, supply voltage variation, and reflow drift(except aging).

(⑤⑥⑦: GRA, GSA are not available)

(§ 6): As for LV-PECL and LVDS output, for 53.125 MHz  $\leq$  fo < 100 MHz only HP is available)

⑦Frequency aging (A\*1: Frequency tolerance include aging, N\*2: Frequency tolerance exclude aging)

4	Output	Symmetry		
Symbol	Output	EG-2121CA	EG-2102CA	
Р	LV-PECL	40 % to 60 %(fo > 350 MHz) 45 % to 55 %(fo ≤ 350 MHz)	45 % to 55 %	
D	LV-PECL	48 % to 52 %(fo≤ 175 MHz)	48 % to 52 %(f <sub>0</sub> ≤ 350 MHz)	
L	LVDS	40 % to 60 %(fo > 350 MHz) 45 % to 55 %(fo ≤ 350 MHz)		
V	LVDS	48 % to 52 %(fo ≤ 175 MHz)		
Н	HCSL	45 % to 55 %		

⑤Frequency tolerance			
G	±50 × 10 <sup>-6</sup>		
Н	±100 × 10 <sup>-6</sup>		

Operating temperature				
Р	0 to +70°C			
R	-5 to +85°C			
S	-20 to +70°C			

#### Table 2 Jitter

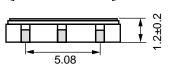
Item	Symbol	Specifications	Remarks
	tDJ	0.2 ps Typ.	Deterministic Jitter
	trj	3 ps Typ.	Random Jitter
Jitter *	trms	3 ps Typ.	σ (RMS of total distribution)
	t <sub>p-p</sub>	25 ps Typ.	Peak to Peak
	tacc	4 ps Typ.	Accumulated Jitter(σ) n=2 to 50000 cycles

<sup>\*</sup> Tested using a DTS-2075 Digital timing system made by WAVECREST with jitter analysis software VISI6. \* Based on SIA-3100C signal integrity analyzer made from WAVECREST.

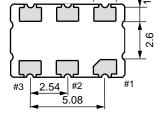
: Differential LV-PECL, LVDS output

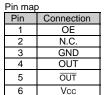
: HCSL output

#### External dimensions (Unit:mm) #4 E EG-2121 5.0±0.2 250.000H **OGPA 282A** #2 2.54 #2 #3 $7.0 \pm 0.2$

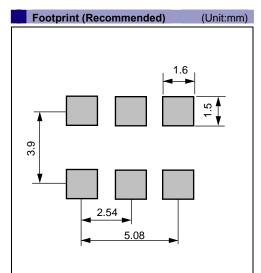


OE pin = HIGH : Specified frequency output. OE pin = LOW : Output is high impedance





#3 is connected to the cover.



To maintain stable operation, provide a 0.01uF to 0.1uF by-pass capacitor at a location as near as possible to the power source terminal of the crystal product (between Vcc - GND).

# PROMOTION OF ENVIRONMENTAL MANAGEMENT SYSTEM CONFORMING TO INTERNATIONAL STANDARDS

At Seiko Epson, all environmental initiatives operate under the Plan-Do-Check-Action (PDCA) cycle designed to achieve continuous improvements. The environmental management system (EMS) operates under the ISO 14001 environmental management standard.

All of our major manufacturing and non-manufacturing sites, in Japan and overseas, completed the acquisition of ISO 14001 certification.

ISO 14000 is an international standard for environmental management that was established by the International Standards Organization in 1996 against the background of growing concern regarding global warming, destruction of the ozone layer, and global deforestation.

#### WORKING FOR HIGH QUALITY

In order provide high quality and reliable products and services than meet customer needs,

Seiko Epson made early efforts towards obtaining ISO9000 series certification and has acquired ISO9001 for all business establishments in Japan and abroad. We have also acquired ISO/TS 16949 certification that is requested strongly by major automotive manufacturers as standard.

ISO/TS16949 is the international standard that added the sector-specific supplemental requirements for automotive industry based on ISO9001.

Explanation of the mark that are using it for the catalog



►Pb free.



- ► Complies with EU RoHS directive.
  - \*About the products without the Pb-free mark.

    Contains Pb in products exempted by EU RoHS directive.

    (Contains Pb in sealing glass, high melting temperature type solder or other.)



▶ Designed for automotive applications such as Car Multimedia, Body Electronics, Remote Keyless Entry etc.



 $\blacktriangleright$  Designed for automotive applications related to driving safety (Engine Control Unit, Air Bag, ESC etc ).

### **Notice**

- This material is subject to change without notice.
- Any part of this material may not be reproduced or duplicated in any form or any means without the written permission of Seiko Epson.
- The information about applied circuitry, software, usage, etc. written in this material is intended for reference only. Seiko Epson does
  not assume any liability for the occurrence of infringing on any patent or copyright of a third party. This material does not authorize the
  licensing for any patent or intellectual copyrights.
- When exporting the products or technology described in this material, you should comply with the applicable export control laws and regulations and follow the procedures required by such laws and regulations.
- You are requested not to use the products (and any technical information furnished, if any) for the development and/or manufacture of
  weapon of mass destruction or for other military purposes. You are also requested that you would not make the products available to
  any third party who may use the products for such prohibited purposes.
- These products are intended for general use in electronic equipment. When using them in specific applications that require extremely high reliability, such as the applications stated below, you must obtain permission from Seiko Epson in advance.
  - / Space equipment (artificial satellites, rockets, etc.) / Transportation vehicles and related (automobiles, aircraft, trains, vessels, etc.) / Medical instruments to sustain life / Submarine transmitters / Power stations and related / Fire work equipment and security equipment / traffic control equipment / and others requiring equivalent reliability.
- · All brands or product names mentioned herein are trademarks and/or registered trademarks of their respective.