
T Series Subminiature Toggle Switches

Features/Benefits

- Compact size—small footprint
- Single and double pole models
- PC and panel mount options available
- RoHS compliant models available

Typical Applications

- Hand-held telecommunications
- Instrumentation
- Medical equipment



Specifications

CONTACT RATING: B contact material: 0.4 VA max. @ 20 V AC or DC max. Q contact material (TX01 models): 3 AMPS @ 120 V AC or 28 V DC. All other models: 2 AMPS @ 120 V AC or 28 V DC. See page F-42 for additional ratings.

ELECTRICAL LIFE: TX01 models: 60,000 make-and-break cycles at full load. All other models: 30,000 cycles.

CONTACT RESISTANCE: Below 20 m Ω typ. initial @ 2-4 V DC, 100 mA, for both silver and gold plated contacts.

INSULATION RESISTANCE: $10^9 \Omega$ min.

DIELECTRIC STRENGTH: 1000 Vrms min. @ sea level.

OPERATING TEMPERATURE: -30°C to 85°C.

SOLDERABILITY: Per MIL-STD-202F method 208D, or EIA RS-186E method 9 (1 hour steam aging).

NOTE: Any models supplied with P, R, Q, B or G contact material are RoHS compliant and compatible.

NOTE: Specifications and materials listed above are for switches with standard options. For information on specific and custom switches, consult Customer Service Center.

Materials

CASE: Glass filled nylon 6/6, flame retardant, heat stabilized or diallyl phthalate (DAP), (UL 94V-0) or glass filled nylon 4/6, flame retardant, heat stabilized.

ACTUATOR: Brass, chrome plated.

BUSHING: Brass, nickel plated.

HOUSING: Stainless steel.

SWITCH SUPPORT: Brass, matte-tin plated.

Q Silver
G Gold over silver
R Gold over silver, matte-tin

END CONTACTS: B contact material: Copper alloy, with gold plate over nickel plate. Q contact material: Coin silver, silver plated. See above for additional contact materials.

CENTER CONTACTS & TERMINALS: B contact material: Copper alloy, with gold plate over nickel plate. Q contact material: Copper alloy, silver plated. See page F-42 for additional contact materials.

TERMINAL SEAL: Epoxy.

HARDWARE: Nut & Locking Ring: Brass, nickel plated. Lockwasher: Steel, nickel plated. Additional hardware available separately, see Section N.

Build-A-Switch

To order, simply select desired option from each category and place in the appropriate box. Available options are shown and described on pages F-38 thru F-42. For additional options not shown in catalog, consult Customer Service Center. All models have epoxy terminal seal and are compatible with all "bottom-wash" PCB cleaning methods.

Switch Function T101 SPDT On-None-On T102 SPDT Off-None-On Actuator T103 SPDT On-Off-On P3 Flatted. **Bushing** T105 SPDT Mom.-Off-Mom. anti-rotation, .220" high, threaded, flat T107 SPDT On-Off-Mom. .490" high Terminations Seal .220" high, unthreaded, flat T108 SPDT On-None-Mom. .370" high Right angle, PC thru-hole E Epoxy T201 DPDT On-None-On CF Splashproof, .310" high, threaded, flat K Locking lever, round tip AV Vertical right angle, T203 DPDT On-Off-On L1 .640" high D9 .260" high, unthreaded, keyway PC thru-hole .310" high, threaded, flat T205 DPDT Mom.-Off-Mom. M1 .220" high PC Thru-hole T9 .310" high, unthreaded, flat **S1** .410" high T207 DPDT On-Off-Mom. V3 Vertical mount V-bracket TD .260" high, threaded, keyway T208 DPDT On-None-Mom. .210" high Solder lug T211 DPDT On-On-On. .290" high TK .310" high, threaded, keyway W Wire wrap Y .220" high, threaded, keyway **Contact Material** Y9 .220" high, unthreaded, keyway **B** Gold Gold, matte tin





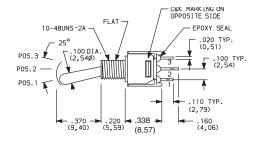


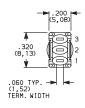




| | | SWITCH FUNCTION | | | CONNECTED TERMINALS | | | |
|--------------|--------------|------------------------------|--------|------------------------------|---------------------|--------|-----------|--------------------|
| | | POS. 1 | POS. 2 | POS. 3 | POS. 1 | POS. 2 | POS. 3 | |
| | | 7 | 1 | 1 | 7 | 1 | 1 | |
| NO. POLES | MODEL NO. | C&K marking on opposite side | | C&K marking on opposite side | | | SCHEMATIC | |
| SP | T101 | ON | NONE | ON | 2-3 | N/A | 2-1 | |
| | T103 | ON | OFF | ON | | | | 2 3 400MM |
| | T105 | мом. | OFF | мом. | 2-3 | OPEN | 2-1 | Q2 (COMM) 1 ● 3 |
| | T107 | ON | OFF | мом. | | | | , , , |
| | T108 | ON | NONE | мом. | 2-3 | NA | 2-1 | SPDT |
| | T102 | OFF | NONE | ON | OPEN | N/A | 3-1 | SPST 1 ● 3 |

SPDT

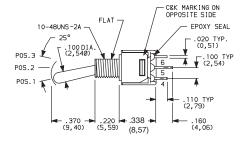


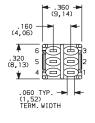


Part number shown: T101SHZQE

| | SWITCH FUNCTION | | ON | CON | NECTED TERMINA | | | |
|--------------|-----------------|------------------------------|--------|--------|------------------------------|----------|---------|---------------|
| | | POS. 1 | POS. 2 | POS. 3 | POS. 1 | POS. 2 | POS. 3 | |
| | | 7 | 1 | 1 | 7 | ± | 4 | |
| NO. POLES | MODEL NO. | C&K marking on opposite side | | | C&K marking on opposite side | | | SCHEMATIC |
| | T201 | ON | NONE | ON | 2-3,5-6 | N/A | 2-1,5-4 | |
| | T203 | ON | OFF | ON | | 0.05.11 | 0.45.4 | ●2 (COMM) 5 ● |
| DP | T205 | мом. | OFF | МОМ. | 2-3,5-6 | OPEN | 2-1,5-4 | 1 • 3 4 • 6 |
| | T208 | ON | NONE | мом. | 2-3,5-6 | N/A | 2-1,5-4 | |
| | T211* | ON | ON | ON. | 2-3,5-6 | 2-3,5-4 | 2-1,5-4 | DPDT |

DPDT





Terminal Nos. For Reference Only

Part number shown: T201SHZQE

MOM. = Momentary

* Wiring for 3-way switch refer to page N-10

All models $_{\odot} \mbox{\@ All}$ with all options when ordered with G, L, R or Q contact material.







T Series Subminiature Toggle Switches

ACTUATOR ----S .210" HIGH **S1** .370" HIGH .220" HIGH .410" HIGH (with "T" bushing) - .100 DIA. (2,540) .100 DIA. .100 DIA. (2,540) Standard with A, AV or V3 terminations. Standard with Z, C or W terminations. .640" HIGH ANTI-ROTATION, FLATTED, .450" HIGH Actuator shown with standard H bushing. Subtract .040 (1,02) for TD and D9 bushings, subtract .090 (2,29) for T, T9, TK, K9 & .100 (2,54) CF bushings. ² Actuators shown with T, T9, TK & CF bushings, add .050 (1,27) for TD and D9 bushings, add .090 (2,29) for H, H9, Y & Y9 bushings. .490 (12,45) All actuators have chrome finish (except K). Available with T & T9 bushings only. Dress nut part number 709901201 supplied standard with threaded bushing.

K LOCKING LEVER

.214 DIA. (5, 44@) (16, 26) UNLOCKED .580 (14, 73) LOCKED .780 (8, 56) .780 (0, 76)

Not available with CF bushing option.

Bushing option code not required. Not available with TX05 & TX07 models.

Locking Positions







-01 & -02 Mode 2 Position lock

-03 & -11 Mode 3 Position lock

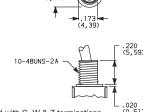
–08 Models 1 Position lock

K actuators have natural aluminum finish

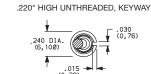
Keyway on right side. To prevent accidental actuation, toggles must be lifted before being actuated. When released, toggles again lock in place. Overtightening mounting nut may cause actuator to bind.

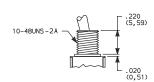
BUSHING ----

H .220" HIGH THREADED, FLATH9 .220" HIGH UNTHREADED, FLAT



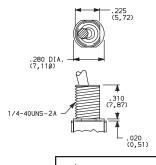
H standard with C, W & Z terminations. H9 standard with A, AV & V3 terminations. Y .220" HIGH THREADED, KEYWAY





T .310" HIGH THREADED, FLAT

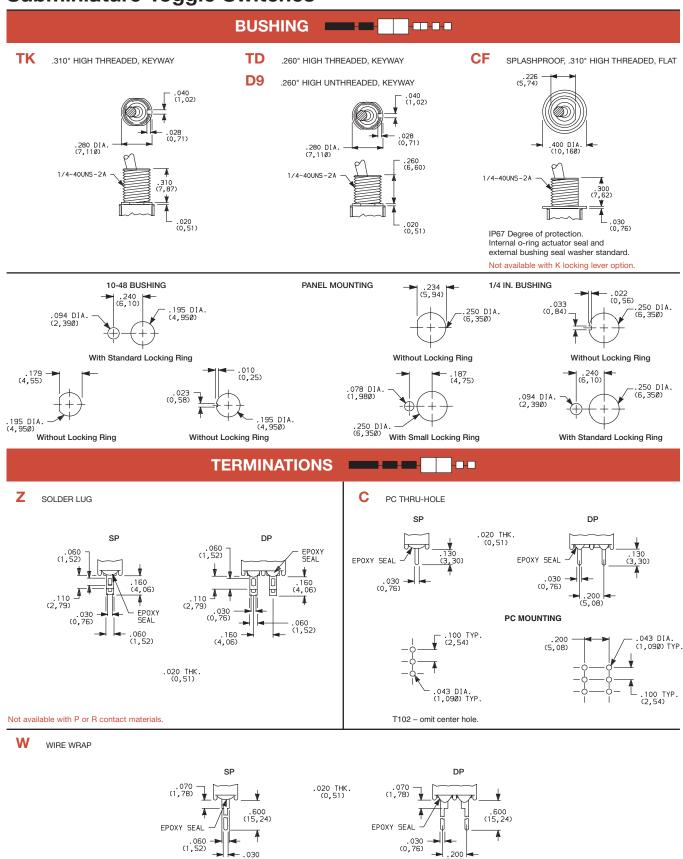
T9 .310" HIGH UNTHREADED, FLAT





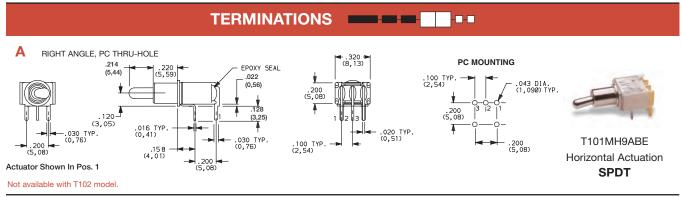


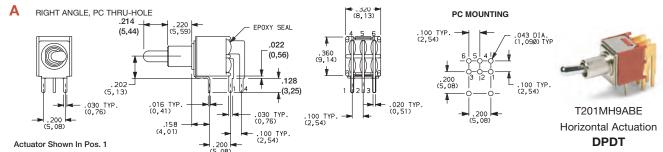
T Series Subminiature Toggle Switches

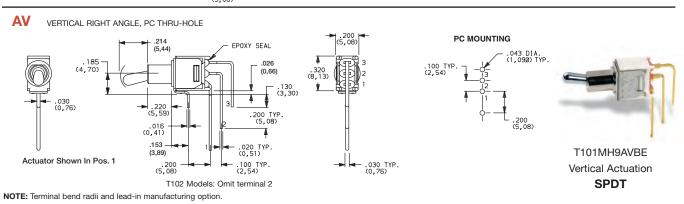


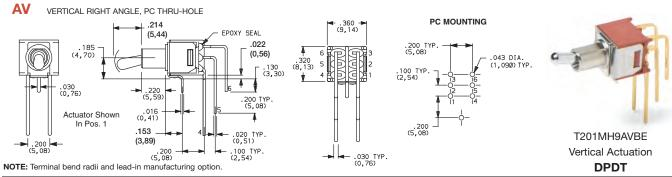


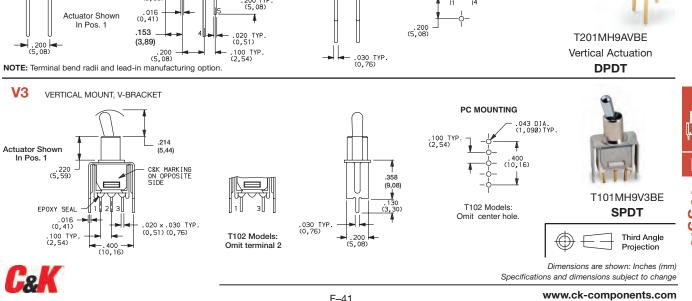
T Series Subminiature Toggle Switches











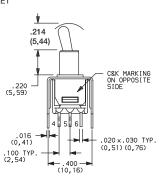
T Series Subminiature Toggle Switches

TERMINATIONS ----

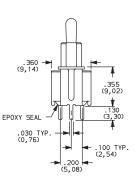
V3 VERTICAL MOUNT, V-BRACKET

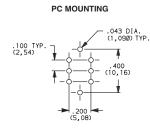


T201MH9V3BE **DPDT**



Actuator Shown In Pos. 1





CONTACT MATERIAL

| OPTION CODE | CONTACT MATERIAL | TERMINAL PLATING | RATINGS | | | |
|----------------|------------------------------------|---|-----------------------------------|---|--|--|
| В | GOLD ¹ | GOLD ¹ | LOW LEVEL/ | 0.4 VA MAX. @ 20 V AC OR DC MAX. | | |
| Р | | MATTE-TIN ⁶ | DRY CIRCUIT | U.4 VA WAX. @ 20 V AO ON DO WAX. | | |
| Q | SILVER ^{4,5} | SILVER ⁵ | POWER | TX01 MODELS: 3 AMPS @ 120 V AC OR 28 V DC. ALL OTHER MODELS: 2 AMPS @ 120 V AC OR 28 V DC. | | |
| G R | GOLD OVER SILVER ^{2,3} | GOLD ³ MATTE-TIN ⁶ | LOW LEVEL/DRY CIRCUIT OR POWER | TX01 MODELS: 0.4 VA MAX @ 20 V AC OR DC MAX. OR 3 AMPS @ 120 V AC OR 28 V DC. ALL OTHER MODELS: 0.4 VA MAX @ 20 V AC OR DC MAX. OR 2 AMPS @ 120 V AC OR 28 V DC. | | |

^{*} Note: See Technical Data section of this catalog for RoHS compliant and compatible definitions and specifications.

- $^{\rm 1}$ CONTACTS & TERMINALS: Copper alloy, with gold plate over nickel plate.
- ² END CONTACTS: Coin silver, with gold plate over nickel plate.
- $^{\rm 3}$ CENTER CONTACTS & ALL TERMINALS: Copper alloy, with gold plate over nickel plate.
- ⁴ END CONTACTS: Coin silver, silver plated.
- $^{\rm 5}$ CENTER CONTACT & ALL TERMINALS: Copper alloy, silver plated.
- ⁶ TERMINALS: Copper alloy, with matte-tin over nickel plate.

All models $_{\odot}$ with all options when ordered with R, G, or Q contact material.

B contact material standard with A, AV, V3 & W terminations.

Q contact material standard with C & Z terminations.

SEAL _____

E EPOXY SEAL



AVAILABLE HARDWARE

ī

ddle

759D02000 SEALING BOOT



* Note: For use with S1 actuator style when combined with T, TK, and CF bushings.

