

3.2mm x 1.6mm FULL-COLOR SURFACE MOUNT LED LAMP



ATTENTION

OBSERVE PRECAUTIONS FOR HANDLING **ELECTROSTATIC** DISCHARGE SENSITIVE **DEVICES**

Part Number: APTF3216SURKCGKQBDC

Hyper Red Green Blue

Features

- 3.2mmx1.6mm SMT LED, 0.75mm thickness.
- Low power consumption.
- Can produce any color in visible spectrum, including white light.

• Package: 2000pcs / reel.

• Moisture sensitivity level : level 3.

RoHS compliant.

Description

The Hyper Red source color devices are made with Al-GaInP on GaAs substrate Light Emitting Diode.

The Green source color devices are made with AlGaInP on GaAs substrate Light Emitting Diode.

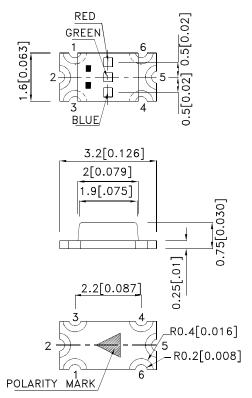
The Blue source color devices are made with InGaN Light Emitting Diode.

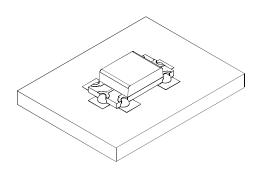
Static electricity and surge damage the LEDS.

It is recommended to use a wrist band or anti-electrostatic glove when handling the LEDs.

All devices, equipment and machinery must be electrically grounded.

Package Dimensions





- 1. All dimensions are in millimeters (inches).
- 2. Tolerance is ±0.2(0.008") unless otherwise noted.
- The specifications, characteristics and technical data described in the datasheet are subject to change without prior notice.
 The device has a single mounting surface. The device must be mounted according to the specifications.

SPEC NO: DSAJ8756 **REV NO: V.3** DATE: APR/20/2011 PAGE: 1 OF 7 APPROVED: WYNEC CHECKED: Allen Liu DRAWN: J.Yu ERP: 1203010224

Selection Guide

Part No.	Dice	Lens Type	lv (mcd) [2] @ 20mA		Viewing Angle [1]
		,,	Min.	Тур.	201/2
APTF3216SURKCGKQBDC	Hyper Red (AlGaInP)		120	250	120°
	Green (AlGalnP)	Water Clear	30	55	
	Blue (InGaN)		55	80	

Notes:

- 1. θ 1/2 is the angle from optical centerline where the luminous intensity is 1/2 of the optical peak value.
- 2. Luminous intensity/ luminous Flux: +/-15%.

Electrical / Optical Characteristics at TA=25°C

Symbol	Parameter	Device	Тур.	Max.	Units	Test Conditions
λpeak	Peak Wavelength	Hyper Red Green Blue	650 574 468		nm	IF=20mA
λD [1]	Dominant Wavelength	Hyper Red Green Blue	630 570 470		nm	IF=20mA
Δλ1/2	Spectral Line Half-width	Hyper Red Green Blue	28 20 25		nm	IF=20mA
С	Capacitance	Hyper Red Green Blue	35 15 100		pF	VF=0V;f=1MHz
VF [2]	Forward Voltage	Hyper Red Green Blue	1.95 2.1 3.3	2.5 2.5 4	V	IF=20mA
lR	Reverse Current	Hyper Red Green Blue		10 10 50	uA	VR=5V

Notes:

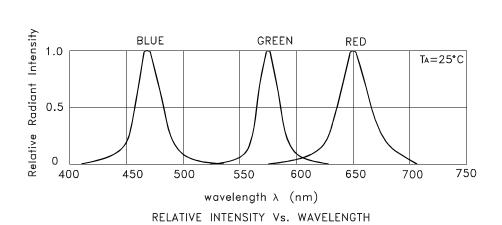
- 1.Wavelength: +/-1nm. 2. Forward Voltage: +/-0.1V.

Absolute Maximum Ratings at TA=25°C

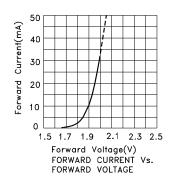
Parameter	Hyper Red	Green	Blue	Units		
Power dissipation	75	75	120	mW		
DC Forward Current	30	30	30	mA		
Peak Forward Current [1]	185	150	150	mA		
Reverse Voltage	5 V					
Operating Temperature	-40°C To +85°C					
Storage Temperature	-40°C To +85°C					

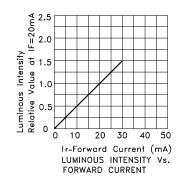
Notes: 1. 1/10 Duty Cycle, 0.1ms Pulse Width.

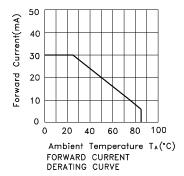
SPEC NO: DSAJ8756 **REV NO: V.3** DATE: APR/20/2011 PAGE: 2 OF 7 APPROVED: WYNEC **CHECKED: Allen Liu** DRAWN: J.Yu ERP: 1203010224

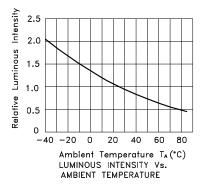


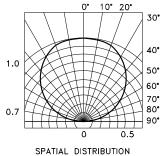
APTF3216SURKCGKQBDC Hyper Red





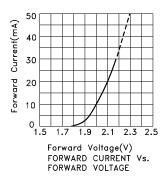


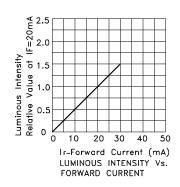


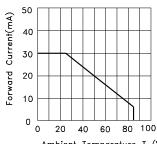


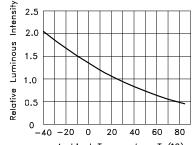
SPEC NO: DSAJ8756 REV NO: V.3 DATE: APR/20/2011 PAGE: 3 OF 7
APPROVED: WYNEC CHECKED: Allen Liu DRAWN: J.Yu ERP: 1203010224

Green

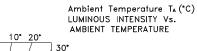


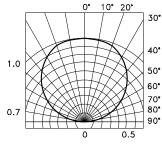








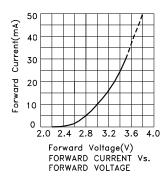


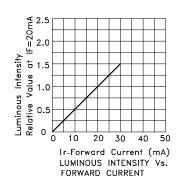


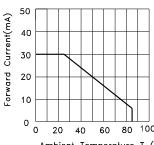
SPATIAL DISTRIBUTION

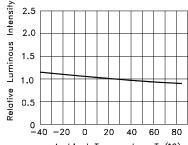
SPEC NO: DSAJ8756 REV NO: V.3 DATE: APR/20/2011 PAGE: 4 OF 7
APPROVED: WYNEC CHECKED: Allen Liu DRAWN: J.Yu ERP: 1203010224

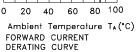
Blue



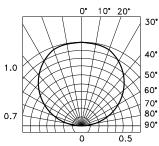












SPATIAL DISTRIBUTION

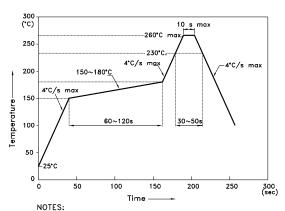
 SPEC NO: DSAJ8756
 REV NO: V.3
 DATE: APR/20/2011
 PAGE: 5 OF 7

 APPROVED: WYNEC
 CHECKED: Allen Liu
 DRAWN: J.Yu
 ERP: 1203010224

APTF3216SURKCGKQBDC

Reflow soldering is recommended and the soldering profile is shown below. Other soldering methods are not recommended as they might cause damage to the product.

Reflow Soldering Profile For Lead-free SMT Process.



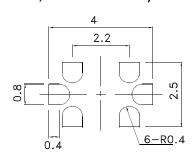
- NOTES:

 1.We recommend the reflow temperature 245°C(+/-5°C). The maximum soldering temperature should be limited to 260°C.

 2.Don't cause stress to the epoxy resin while it is exposed to high temperature.

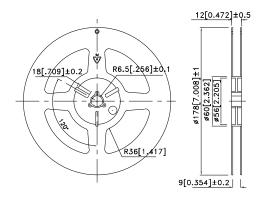
 3.Number of reflow process shall be 2 times or less.

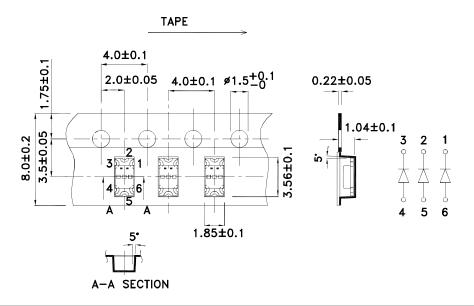
Recommended Soldering Pattern (Units: mm; Tolerance: ± 0.1)



Tape Dimensions (Units: mm)

Reel Dimension





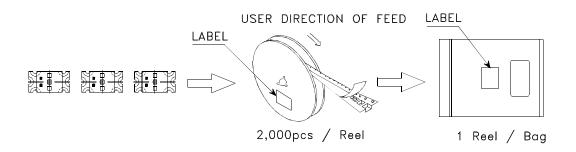
SPEC NO: DSAJ8756 **APPROVED: WYNEC**

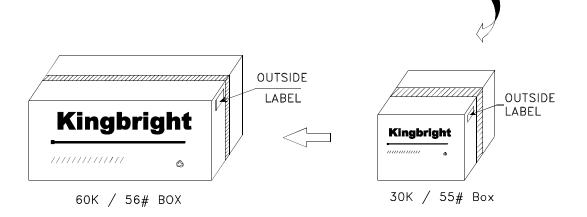
REV NO: V.3 CHECKED: Allen Liu DATE: APR/20/2011 DRAWN: J.Yu

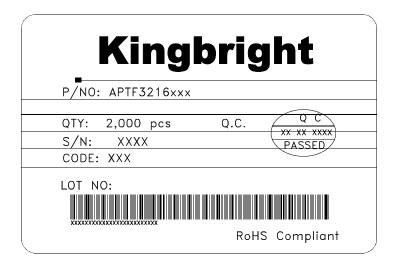
PAGE: 6 OF 7 ERP: 1203010224

PACKING & LABEL SPECIFICATIONS

APTF3216SURKCGKQBDC







SPEC NO: DSAJ8756 APPROVED: WYNEC REV NO: V.3 CHECKED: Allen Liu DATE: APR/20/2011 DRAWN: J.Yu PAGE: 7 OF 7 ERP: 1203010224