

3-terminal Filters(SMD Array) For General Signal Line

Conformity to RoHS Directive

MEA Series MEA3216L Type

FEATURES

- Own unique 4-line multilayer L-type 3-terminal filter array.
- Tape packaging allows use by automatic assembly equipment.
- Entirely monolithic structure is almost unaffected by crosstalk.

APPLICATIONS

RGB and signal lines of data terminals, computing and communications devices, color liquid crystal displays, printers, DVDs, electronic games, portable audio-visual equipment, etc.

TEMPERATURE RANGES

Operating/Storage	-40 to +85°C	
Operating/Storage	-40 to +65 C	

PRODUCT IDENTIFICATION

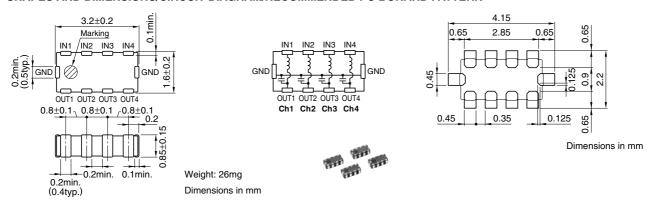
MEA	3216	L	50R0	Т
(1)	(2)	(3)	(4)	(5)

(1)Series name (4)Cutoff freguency (MHz)
(2)Dimensions L×W 50R0:fc=50MHz
(3)L type circuit (5)Packaging style T:Taping

PACKAGING STYLE AND QUANTITIES

Packaging style	Quantity
Taping	2000 pieces/reel

SHAPES AND DIMENSIONS/CIRCUIT DIAGRAM/RECOMMENDED PC BORARD PATTERN



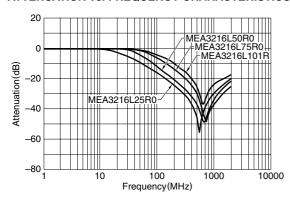
ELECTRICAL CHARACTERISTICS

Part No.	Cutoff frequency	Attenuation 20dB frequency range	Rated voltage	Rated current
	(MHz)typ.	(MHz)	(V)max.	(mA)max.
MEA3216L25R0	25	300 to 1000	10	100
MEA3216L50R0	50	500 to 1000	10	100
MEA3216L75R0	75	500 to 800	10	100
MEA3216L101R	100	500 to 600	10	100

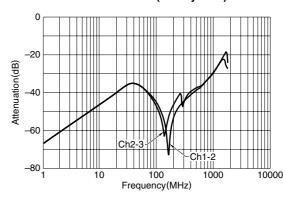
TEST EQUIPMENT

HP-8753B NETWORK ANALYZER, or equivalant HP-85046A S-PARAMETER TEST SET, or equivalant

TYPICAL ELECTRICAL CHARACTERISTICS ATTENUATION vs. FREQUENCY CHARACTERISTICS



MEA3216L50R0: Crosstalk(50Ω System)

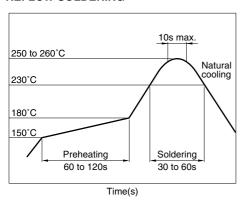


- Conformity to RoHS Directive: This means that, in conformity with EU Directive 2002/95/EC, lead, cadmium, mercury, hexavalent chromium, and specific bromine-based flame retardants, PBB and PBDE, have not been used, except for exempted applications.
- Please contact our Sales office when your application are considered the following:
 The device's failure or malfunction may directly endanger human life (e.g. application for automobile/aircraft/medical/nuclear power devices, etc.)

[•] All specifications are subject to change without notice.



RECOMMENDED SOLDERING CONDITION REFLOW SOLDERING



TYPICAL APPLICATIONS



Multilayer chip bead

- MPZ2012 Large current type for power line
- III MMZ1608 Large current type for signal line

