

### 1.6x1.5mm BI-COLOR SMD CHIP LED LAMP

Part Number: APTB1615SYKCGKC-F01

Super Bright Yellow Green

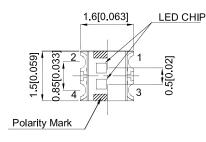
#### **Features**

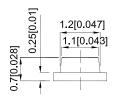
- 1.6mmx1.5mm SMD LED, 0.7mm thickness.
- Low power consumption.
- Wide viewing angle.
- Ideal for backlight and indicator.
- Package : 2000pcs / reel.
- Moisture sensitivity level : level 3.
- Tinned pads for improved solderability.
- RoHS compliant.

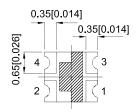
### **Descriptions**

- The Super Bright Yellow device is made with AlGaInP (on GaAs substrate) light emitting diode chip.
- The Green source color devices are made with AlGaInP on GaAs substrate Light Emitting Diode.

# **Package Dimensions**

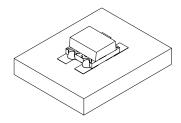












SPEC NO: DSAE4066

**APPROVED: Wynec** 

- 1. All dimensions are in millimeters (inches).
- 2. Tolerance is  $\pm 0.2 (0.008")$  unless otherwise noted.
- The specifications, characteristics and technical data described in the datasheet are subject to change without prior notice.
   The device has a single mounting surface. The device must be mounted according to the specifications.

**REV NO: V.12B** DATE: APR/25/2016 PAGE: 1 OF 6 **CHECKED: Allen Liu** DRAWN: M.Liu ERP: 1203002140



#### **Selection Guide**

Part No.	Emitting Color (Material)	Lens Type	lv (mcd) [2] @ 20mA		Viewing Angle [1]
		,,	Min.	Тур.	201/2
APTB1615SYKCGKC-F01	Super Bright Yellow (AlGaInP)	Water Clear	80	120	120°
	Green (AlGalnP)	Water Clear	20	50	

- 1.  $\theta$ 1/2 is the angle from optical centerline where the luminous intensity is 1/2 of the optical peak value.
- 2. Luminous intensity / luminous Flux: +/-15%.
- 3. Luminous intensity value is traceable to CIE127-2007 standards.

#### Electrical / Optical Characteristics at TA=25°C

Symbol	Parameter	Emitting Color	Тур.	Max.	Units	Test Conditions
λpeak	Peak Wavelength	Super Bright Yellow Green	590 574		nm	IF=20mA
λD [1]	Dominant Wavelength	Super Bright Yellow Green	590 570		nm	IF=20mA
Δλ1/2	Spectral Line Half-width	Super Bright Yellow Green	20 20		nm	IF=20mA
С	Capacitance	Super Bright Yellow Green	20 15		pF	VF=0V;f=1MHz
VF [2]	Forward Voltage	Super Bright Yellow Green	2 2.1	2.5 2.5	V	IF=20mA
lR	Reverse Current	Super Bright Yellow Green		10 10	uA	VR = 5V

## Notes:

- 1. Wavelength: +/-1nm.
- 2. Forward Voltage: +/-0.1V.
  3. Wavelength value is traceable to CIE127-2007 standards.
- 4. Excess driving current and / or operating temperature higher than recommended conditions may result in severe light degradation or premature failure.

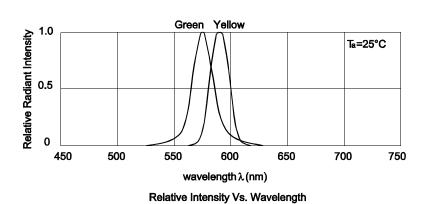
#### Absolute Maximum Ratings at TA=25°C

Parameter	Super Bright Yellow	Green	Units		
Power dissipation	75	75	mW		
DC Forward Current	30	30	mA		
Peak Forward Current [1]	175	150	mA		
Reverse Voltage		V			
Operating Temperature	-40°C To +85°C				
Storage Temperature	-40°C To +85°C				

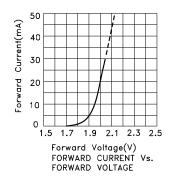
#### Notes:

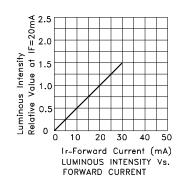
- 1. 1/10 Duty Cycle, 0.1ms Pulse Width.
- 2. Relative humidity levels maintained between 40% and 60% in production area are recommended to avoid the build-up of static electricity Ref JEDEC/JESD625-A and JEDEC/J-STD-033.

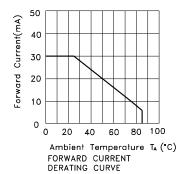
SPEC NO: DSAE4066 **REV NO: V.12B** DATE: APR/25/2016 PAGE: 2 OF 6 **APPROVED: Wynec CHECKED: Allen Liu** DRAWN: M.Liu ERP: 1203002140

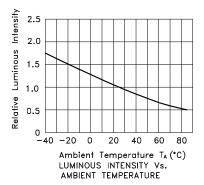


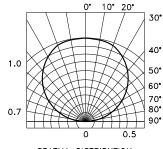
# APTB1615SYKCGKC-F01 Super Bright Yellow









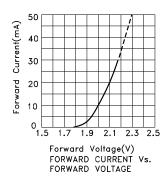


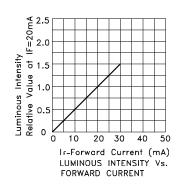
SPATIAL DISTRIBUTION

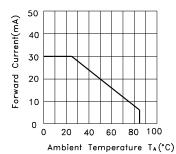
 SPEC NO: DSAE4066
 REV NO: V.12B
 DATE: APR/25/2016
 PAGE: 3 OF 6

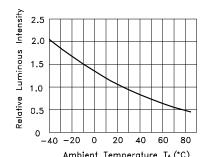
 APPROVED: Wynec
 CHECKED: Allen Liu
 DRAWN: M.Liu
 ERP: 1203002140

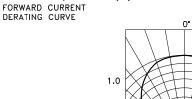
## Green



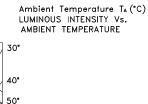








0.7



SPATIAL DISTRIBUTION

10° 20°

60° 70° 80°

90°

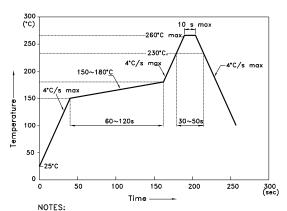
 SPEC NO: DSAE4066
 REV NO: V.12B
 DATE: APR/25/2016
 PAGE: 4 OF 6

 APPROVED: Wynec
 CHECKED: Allen Liu
 DRAWN: M.Liu
 ERP: 1203002140

#### APTB1615SYKCGKC-F01

Reflow soldering is recommended and the soldering profile is shown below. Other soldering methods are not recommended as they might cause damage to the product.

Reflow Soldering Profile For Lead-free SMT Process.



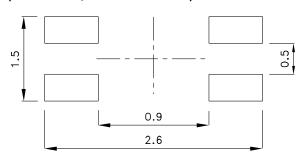
- NOTES:

  1.We recommend the reflow temperature 245°C(+/-5°C). The maximum soldering temperature should be limited to 260°C.

  2.Don't cause stress to the epoxy resin while it is exposed to high temperature.

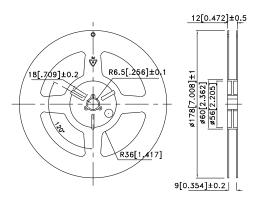
  3.Number of reflow process shall be 2 times or less.

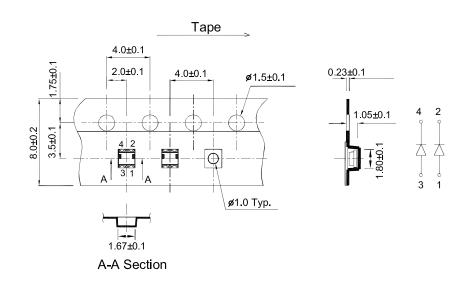
# **Recommended Soldering Pattern** (Units: mm; Tolerance: ± 0.1)



**Tape Dimensions** (Units: mm)

## **Reel Dimension**





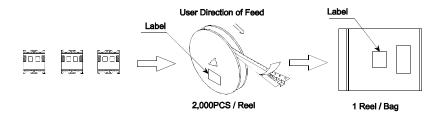
SPEC NO: DSAE4066 **APPROVED: Wynec** 

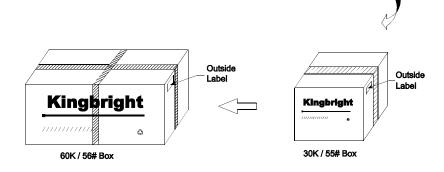
**REV NO: V.12B CHECKED: Allen Liu**  DATE: APR/25/2016 DRAWN: M.Liu


PAGE: 5 OF 6 ERP: 1203002140

#### **PACKING & LABEL SPECIFICATIONS**

#### APTB1615SYKCGKC-F01







### Terms and conditions for the usage of this document

- 1. The information included in this document reflects representative usage scenarios and is intended for technical reference only.
- 2. The part number, type, and specifications mentioned in this document are subject to future change and improvement without notice. Before production usage customer should refer to the latest datasheet for the updated specifications.
- 3. When using the products referenced in this document, please make sure the product is being operated within the environmental and electrical limits specified in the datasheet. If customer usage exceeds the specified limits, Kingbright will not be responsible for any subsequent issues.
- 4. The information in this document applies to typical usage in consumer electronics applications. If customer's application has special reliability requirements or have life-threatening liabilities, such as automotive or medical usage, please consult with Kingbright representative for further assistance.
- 5. The contents and information of this document may not be reproduced or re-transmitted without permission by Kingbright.
- 6. All design applications should refer to Kingbright application notes available at http://www.KingbrightUSA.com/ApplicationNotes

 SPEC NO: DSAE4066
 REV NO: V.12B
 DATE: APR/25/2016
 PAGE: 6 OF 6

 APPROVED: Wynec
 CHECKED: Allen Liu
 DRAWN: M.Liu
 ERP: 1203002140