



RFBPF Series – 2012(0805)- RoHS Compliance

MULTILAYER CERAMIC BAND PASS FILTER

2.4 GHz ISM Band Working Frequency

P/N: RFBPF2012040ABT

*Contents in this sheet are subject to change without prior notice.

Approval sheet

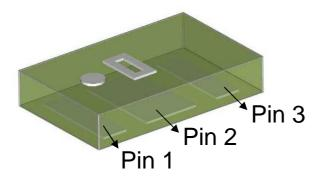


- 1. Miniature footprint: 2.0 X 1.2 X 0.4 mm³
- 2. Low Profile Thickness
- 3. Low Insertion loss
- 4. High Rejection Rate
- 5. High attenuation on 2nd harmonic suppressed
- 6. LTCC process

APPLICATIONS

- 1. 2.4GHz ISM band RF applications
- 2. Bluetooth, Wireless LAN 802.11b/g, HomeRF

CONSTRUCTION



PIN	Connection			
1	Input port			
2	GND			
3	Output port			

DIMENSIONS

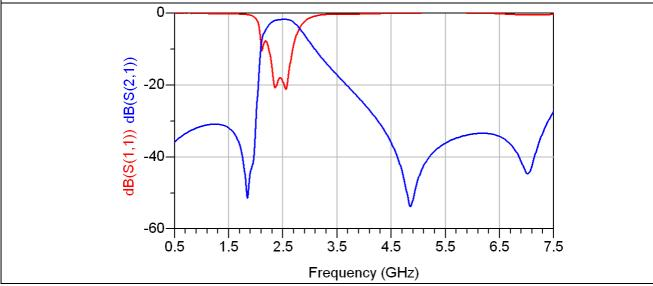
Figure	Symbol	Dimension (mm)
	L	2.00 ± 0.15
	W	1.25 ± 0.10
	т	0.45 ± 0.10
	A	0.95 ± 0.10
τ	В	0.275 ± 0.10
	С	0.25 ± 0.10
	D	0.60 ± 0.10
	E	0.175 ± 0.10
	F	0.15 ± 0.10



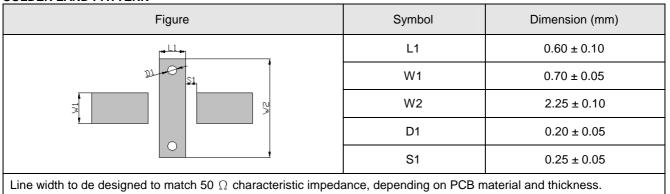


ELECTRICAL CHARACTERISTICS

2450 ± 50 MHz 2.5 dB max 2.0 max 50 Ω 30 dB @ 824 - 849 MHz 30 dB @ 880 - 915 MHz 30 dB @ 1545 - 1605 MHz
2.0 max 50 Ω 30 dB @ 824 - 849 MHz 30 dB @ 880 - 915 MHz
50 Ω 30 dB @ 824 - 849 MHz 30 dB @ 880 - 915 MHz
30 dB @ 824 - 849 MHz 30 dB @ 880 - 915 MHz
30 dB @ 880 - 915 MHz
30 dB @ 1545 - 1605 MHz
30 dB @ 1565 - 1585 MHz
35 dB @ 1710 - 1785 MHz
40 dB @ 1850 - 1910 MHz
32 dB @ 1920 - 1980 MHz
7 dB @ 3168 - 4752 MHz
11 dB @ 3300 - 3800 MHz
35 dB @ 4800 - 4967 MHz
26 dB @ 5150 - 6000 MHz
23 dB @ 7200 - 7450 MHz
-40°C ~ +85°C



SOLDER LAND PATTERN



D1 are the grounding through holes.



Approval sheet

RELIABILITY TEST

Test item	Test condition / Test method	Specification
Solderability	*Solder bath temperature : $235 \pm 5^{\circ}C$	At least 95% of a surface of each terminal
JIS C 0050-4.6 JESD22-B102D	*Immersion time : 2 ± 0.5 sec	electrode must be covered by fresh solder.
	Solder : Sn3Ag0.5Cu for lead-free	
Leaching (Resistance to dissolution of metallization) IEC 60068-2-58	*Solder bath temperature : $260 \pm 5^{\circ}$ C *Leaching immersion time : 30 ± 0.5 sec Solder : SN63A	Loss of metallization on the edges of each electrode shall not exceed 25%.
	Solder . SINGSA	
Resistance to soldering heat	*Preheating temperature : $120~150^{\circ}$ C,	No mechanical damage.
JIS C 0050-5.4	1 minute.	Samples shall satisfy electrical specification
	*Solder temperature : 270±5°C	after test.
	*Immersion time : 10±1 sec	Loss of metallization on the edges of each
	Solder : Sn3Ag0.5Cu for lead-free	electrode shall not exceed 25%.
	Measurement to be made after keeping at	
	room temperature for 24±2 hrs	
Drop Test JIS C 0044 Customer's specification.	*Height : 75 cm *Test Surface : Rigid surface of concrete or steel.	No mechanical damage. Samples shall satisfy electrical specification after test.
	*Times : 6 surfaces for each units ; 2 times for each side.	
Adhesive Strength of Termination JIS C 0051- 7.4.3	*Pressurizing force: 5N(≦0603);10N(>0603) *Test time:10±1 sec	No remarkable damage or removal of the termination.
Bending test JIS C 0051- 7.4.1	The middle part of substrate shall be pressurized by means of the pressurizing rod at a rate of about 1 mm/s per second	No mechanical damage. Samples shall satisfy electrical specification after test.
	until the deflection becomes 1mm/s and then pressure shall be maintained for 5±1 sec.	
	Measurement to be made after keeping at room temperature for 24±2 hours	

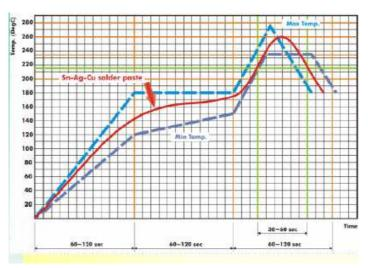
PSA 華新科技股份有限公司 Walsin Technology Corporation

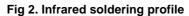
Approval sheet

-		
Temperature cycle	1. 30±3 minutes at -40°C±3°C,	No mechanical damage.
JIS C 0025	2. 10~15 minutes at room temperature,	Samples shall satisfy electrical
	3. 30±3 minutes at +85°C±3°C,	specification after test.
	4. 10~15 minutes at room temperature,	
	Total 100 continuous cycles	
	Measurement to be made after keeping at	
	room temperature for 24±2 hrs	
Vibration	*Frequency : 10Hz~55Hz~10Hz(1min)	No mechanical damage.
JIS C 0040	*Total amplitude : 1.5mm	Samples shall satisfy electrical specification
	*Test times : 6hrs.(Two hrs each in three	after test.
	mutually perpendicular directions)	
High temperature JIS C 0021	*Temperature : 85°C±2°C	No mechanical damage.
	*Test duration : 1000+24/-0 hours	Samples shall satisfy electrical specification
	Measurement to be made after keeping at	after test.
	room temperature for 24±2 hrs	
Humidity	*Humidity : 90% to 95% R.H.	No mechanical damage.
(steady conditions)	*Temperature : 40±2°C	Samples shall satisfy electrical specification
JIS C 0022	*Time : 1000+24/-0 hrs.	after test.
	Measurement to be made after keeping at	
	room temperature for 24±2 hrs	
	% 500hrs measuring the first data then	
	1000hrs data	
Low temperature	*Temperature : -40°C±2°C	No mechanical damage.
JIS C 0020	*Test duration : 1000+24/-0 hours	Samples shall satisfy electrical specification
	Measurement to be made after keeping at	after test.
	room temperature for 24±2 hrs	

SOLDERING CONDITION

Typical examples of soldering processes that provide reliable joints without any damage are given in Fig 2,





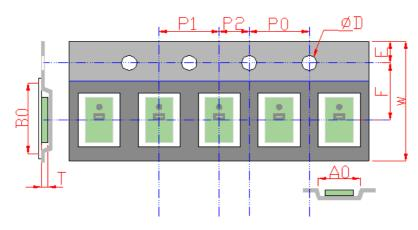
ORDERING CODE

RF	BPF	201204	0	Α	В	Т
Walsin	Product Code	Dimension code	Unit of	Application	Specification	Packing
RF Pb free	BPF : Band	Per 2 digits of	dimension	A : 2.4GHZ ISM	Design code	T : Reeled
device	Pass Filter	Length, Width,	0 : 0.1 mm	Band		
		Thickness :	1 : 1.0 mm			
		e.g. :				
		201204 =				
		Length 20,				
		Width 12,				
		Thickness 04				

Minimum Ordering Quantity: 2000 pcs per reel.

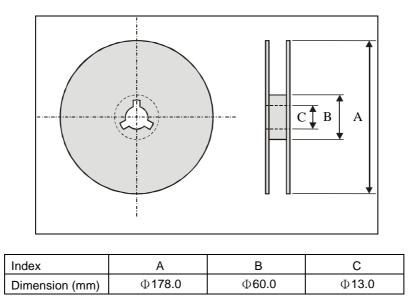
PACKAGING

Paper Tape specifications (unit :mm)



Index	Ao	Во	ΦD	Т	W
Dimension (mm)	1.32 ± 0.10	2.25 ± 0.10	1.55 + 0.05	0.80 ± 0.10	8.0 ± 0.10
Index	E	F	Po	P1	P2
Dimension (mm)	1.75 ± 0.10	3.50 ± 0.05	4.00 ± 0.10	4.00 ± 0.10	2.00 ± 0.05

Reel dimensions



Taping Quantity: 2000 pieces per 7" reel

CAUTION OF HANDLING

Limitation of Applications

Please contact us before using our products for the applications listed below which require especially high reliability for the prevention of defects, which might directly cause damage to the third party's life, body or property.

- (1) Aircraft equipment
- (2) Aerospace equipment
- (3) Undersea equipment
- (4) Medical equipment
- (5) Disaster prevention / crime prevention equipment
- (6) Traffic signal equipment
- (7) Transportation equipment (vehicles, trains, ships, etc.)
- (8) Applications of similar complexity and /or reliability requirements to the applications listed in the above.

Storage condition

- (1) Products should be used in 6 months from the day of WALSIN outgoing inspection, which can be confirmed.
- (2) Storage environment condition.
 - Products should be storage in the warehouse on the following conditions.
 - Temperature : -10 to +40°C
 - Humidity : 30 to 70% relative humidity
 - Don't keep products in corrosive gases such as sulfur. Chlorine gas or acid or it may cause oxidization of electrode, resulting in poor solderability.
 - Products should be storage on the palette for the prevention of the influence from humidity, dust and son on.
 - Products should be storage in the warehouse without heat shock, vibration, direct sunlight and so on.
 - Products should be storage under the airtight packaged condition.