

SAW Filters for Mobile Communications

Series/Type: B7841

The following products presented in this data sheet are being withdrawn.

Ordering Code	Substitute Product		Deadline Last Orders	Last Shipments
B39242B7841C710		2009-12-18	2010-06-30	2010-09-30

For further information please contact your nearest EPCOS sales office, which will also support you in selecting a suitable substitute. The addresses of our worldwide sales network are presented at www.epcos.com/sales.



SAW Components B7841
Low-Loss Filter 2441,75 MHz


Data Sheet



Chip Sized Saw Package

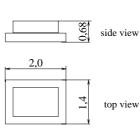
Features

- Low-loss RF filter for bluetooth
- Usable passband 83,5 MHz
- Unbalanced to unbalanced operation
- Package for Surface Mounted Technology (SMT)



Terminals

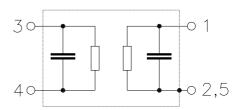
Ni, gold-plated



Dimensions in mm, approx. weight 0,007g

Pin configuration

1	Input, unbalanced
4	Output, unbalanced
2,5	Case ground
3	to be grounded



Туре	Ordering code	Marking and Package	Packing
		according to	according to
B7841	B39242-B7841-C710	C61157-A7-A82	F61074-V8151-Z000

Electrostatic Sensitive Device (ESD)

Maximum ratings

Operable temperature range	T	- 40 /+ 85	°C	
Storage temperature range	$T_{\rm stg}$	- 40 /+ 85	°C	
DC voltage	$V_{\rm DC}$	3	V	
ESD voltage	V_{ESD}	50*	V	Machine Model, 10 pulses
Input power max. 24002483,5 MHz 824915, 17101980 MHz	P _{IN}	6 15	dBm	source/load impedance 50Ω

^{* -} acc. to JESD22-A115A (Machine Model), 10 negative & 10 positive pulses



SAW Components B7841

Low-Loss Filter 2441,75 MHz

Data Sheet



Characteristics

 $\begin{array}{ll} \text{Operating temperature range:} & T & = -40 \text{ to} + 85 \text{ }^{\circ}\text{C} \\ \text{Terminating source impedance:} & Z_{\text{S}} & = 50 \text{ }\Omega - 1,5 \text{ nH (serial)} \\ \text{Terminating load impedance:} & Z_{\text{L}} & = 50 \text{ }\Omega - 2,5 \text{ nH (serial)} \\ \end{array}$

	min.	typ.	max.	
Center frequency f _c	_	2441,75	_	MHz
$\begin{array}{c} \text{Maximum insertion attenuation} & \alpha_{\text{max}} \\ & 2400,0 & \dots 2483,5 \text{ MHz} \end{array}$		2,2	3,3	dB
Return loss 2400,0 2483,5 MHz*)	9,0	11,5	_	dB
Amplitude ripple (p-p) $\Delta \alpha$				
$2400,0 \ 2483,5 \ \text{MHz}$ Attenuation $\qquad \qquad \alpha$	_	0,5	1,5	dB
100,0 960,0 MHz	40	44	_	dB
960,0 2150,0 MHz	32	38		dB
2150,0 2170,0 MHz	30	36	_	dB
2170,0 2250,0 MHz	20	35		dB
2250,0 2295,0 MHz	15	21	_	dB
2295,0 2300,0 MHz	12	20	_	dB
2550,0 2600,0 MHz	15	20	_	dB
2600,0 2650,0 MHz	18	23	_	dB
2650,0 2800,0 MHz	20	24	_	dB
2800,0 4000,0 MHz	25	30	_	dB
4000,0 6000,0 MHz	30	50	_	dB

^{*)} $T = +25 \, ^{\circ}\text{C}$



SAW Components

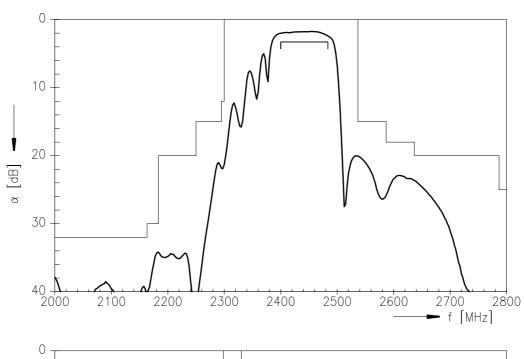
Low-Loss Filter

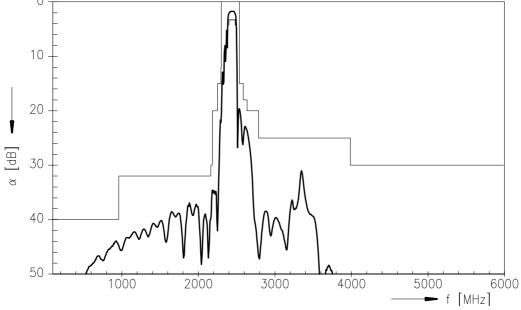
Data Sheet

B7841

2441,75 MHz

Transfer function







SAW Components B7841

Low-Loss Filter 2441,75 MHz

Data Sheet

Published by EPCOS AG SAW MC WT, P.O. Box 80 17 09, 81617 Munich, GERMANY TEL +49 89 636 09, FAX +49 89 636 2 26 89

© EPCOS AG 2004. Reproduction, publication and dissemination of this brochure and the information contained therein without EPCOS' prior express consent is prohibited.

Purchase orders are subject to the General Conditions for the Supply of Products and Services of the Electrical and Electronics Industry recommended by the ZVEI (German Electrical and Electronic Manufacturers' Association), unless otherwise agreed.

This brochure replaces the previous edition.

For questions on technology, prices and delivery please contact the Sales Offices of EPCOS AG or the international Representatives.

Due to technical requirements components may contain dangerous substances. For information on the type in question please also contact one of our Sales Offices.