5mm (T1 ³⁄₄) Package Discrete LED ORANGE, Super Ultra Bright



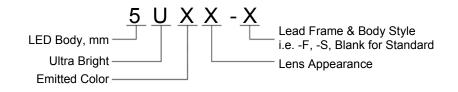
5UOC-<mark>X</mark>

- Industry Standard 5mm (T1 ³/₄) Package
- RoHS Compliant
- Water Clear Lens
- Available in Flange (F) and Standard (Blank) Lead Frame styles
- Up to 2000 mcd Luminous Intensity at 20 mA
- Ideal for Back Lighting, Status Indication, and Display

Bivar 5mm T1 ³/₄ Package Ultra Bright LED is ideal for those applications where intensive ambient lighting exists such as Back Lighting, Signage, and Sunlight Readable applications. Bivar offers water clear LED lens for maximum light output. The Flanged LED is ideal for Panel Mount Clip & Ring assemblies and the Standard Lead frame LED is ideal for vertical spacer assemblies without lead bends.

Part Number	Material	Emitted Color	Peak. Wavelength λp(nm) TYP.	Lens Appearance	Viewing Angle		
5UOC-F	AlGaInP	ORANGE	625nm	Water Clear	35°		
5UOC	AlGainF	ORANGE	0251111	Water Clear	20°		

Part Number Designation





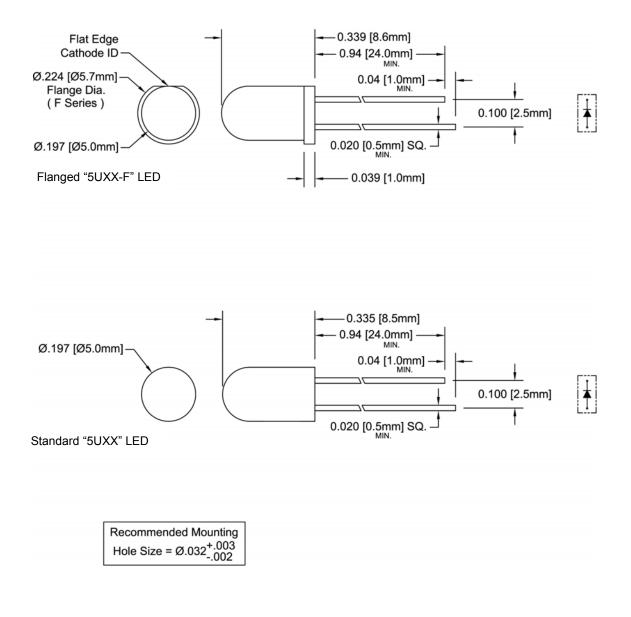
Bivar reserves the right to make changes at any time without notice.

5mm (T1 ³/₄) Package Discrete LED **ORANGE**, Super Ultra Bright



だだだだだだだだだだだだだだだだだだ

Outline Dimensions



 Outline Drawings Notes:

 1. All dimensions are in inches [millimeters].

 2. Standard tolerance: ±0.010" unless otherwise noted.

 3. Tolerance of overall epoxy outline: ±0.020" unless otherwise noted.

 4. Epoxy meniscus may extend to 0.060" max.



Absolute Maximum Ratings

 $T_A = 25^{\circ}C$ unless otherwise noted

Power Dissipation	100 mW
Forward Current (DC)	30 mA
Peak Forward Current ¹	150 mA
Reverse Voltage	5 V
Operating Temperature Range	-25 ~ +85°C
Storage Temperature Range	-30 ~ +100°C
Lead Soldering Temperature (3 mm from the base of the epoxy bulb) ²	260°C

Notes: 1. 10% Duty Cycle, Pulse Width \leq 0.1 msec. 2. Solder time less than 5 seconds at temperature extreme.

Electrical / Optical Characteristics

 $T_A = 25^{\circ}C \& I_F = 20 \text{ mA}$ unless otherwise noted

Part Number	Forward Voltage (V) ¹		Recommend Forward Current (mA)		Reverse Current (µA)	Dominant Wavelength (nm) ²		Luminous Intensity Iv (mcd)			Viewing Angle 2 O ½ (deg)			
	MIN	TYP	MAX	MIN	TYP	MAX	MAX	MIN	TYP	MAX	MIN	TYP	MAX	TYP
5UOC-F	/	/ 1.8 2.	2.4	,	20	/	100	/	/	/	/	1400	/	35
5UOC			2.4	* /				/	/	/	/	2000	/	20

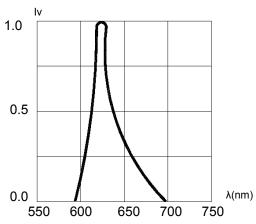
Notes: 1. Tolerance of forward voltage : ±0.05V. 2. Tolerance of dominant wavelength : ±1.0nm.

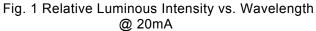
Bivar reserves the right to make changes at any time without notice.



Typical Electrical / Optical Characteristics

 $T_A = 25^{\circ}C$ unless otherwise noted





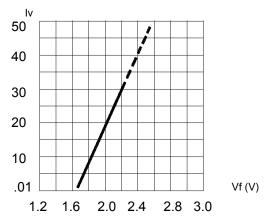
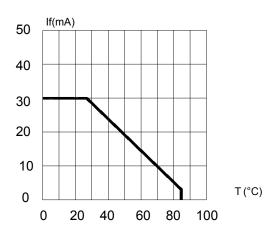
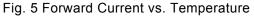
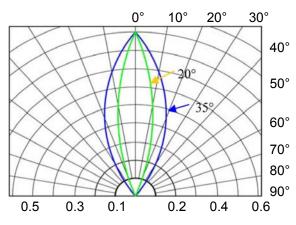


Fig. 3 Relative Intensity (10mA) vs. Forward Voltage









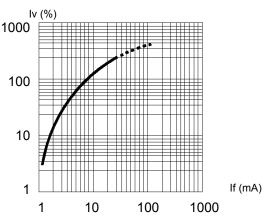
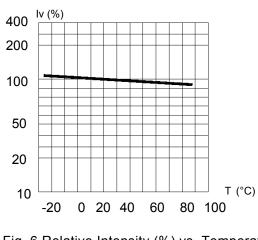
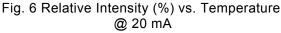


Fig. 4 Relative Luminous Intensity (%) vs. Forward Current



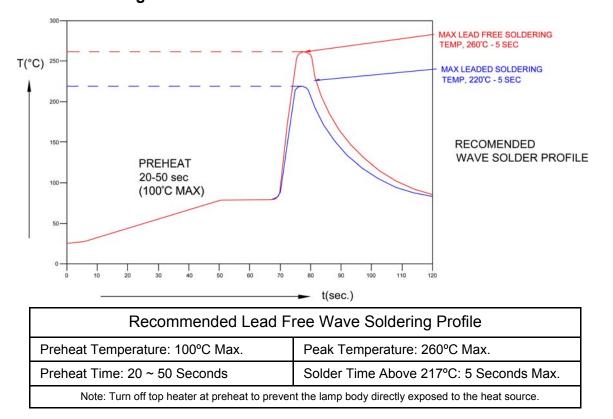


Sivar reserves the right to make changes at any time without notice.

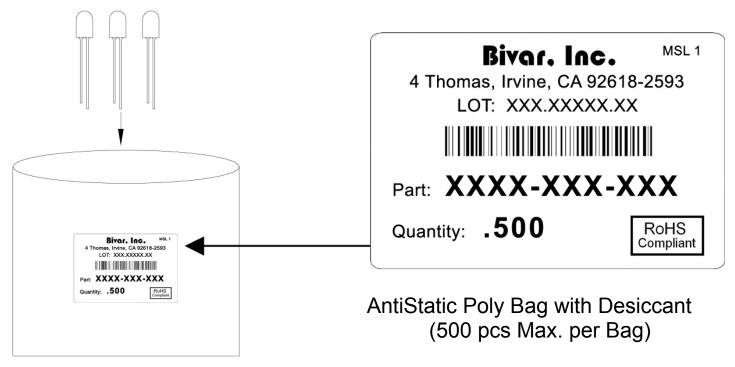
5mm (T1 ³/₄) Package Discrete LED ORANGE, Super Ultra Bright



Recommended Soldering Conditions



Packaging and Labeling Plan



Bivar reserves the right to make changes at any time without notice.